

Photo © Monica Bedmar



Photo © Anton Donikov

Fundamental characteristics

- Child proportions according to ergonomic requirements
- Use of natural wood which is appealing to the senses; the beautiful structure of the wood gets more and more visible by use
- Incentive for playing: wood, sand, water
- Movement: motor activities

Recommended for

- Kindergarten children
- Supervised play areas, such as kindergartens, schools, after-school programmes or similar
- Public play areas without supervision, such as playground, parks or similar
- Water play areas without supervision

Barrier-free

- Independent play



Water play elements made of wood



<u>ه</u>ر

Play value

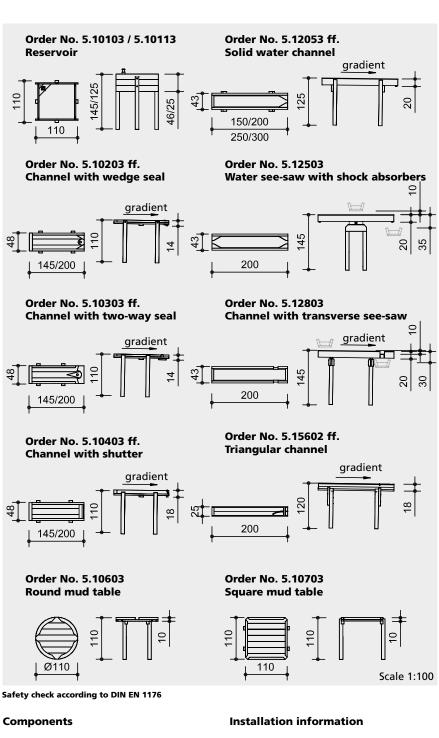
Our system of wooden water gutters consists of 10 elements of different shapes and functions which can be combined to individual water play installations. The gutters have different movable shutters, are installed with inclination or horizontal. They allow for interesting water play activities which are particularly attractive for children. The gutters - some of them are as wide as tables - can be used for playing with mud and distributing water. The feet have overlength, therefore it can be cut at different levels on the construction side. By this it is possible to take into account special requirements, e.g. of wheelchair bound children. This system of water gutters can be combined with different water wheels and Archimedes Screws.



Photo © Anton Donikov



Order No. 5.10203 Channel with wedge seal Photo © Anton Donikov



1 Element each, with the corresponding number of support posts each with steel feet Surfacing requirements no fall height according to standard, staircase-like constructions may make necessary an examination of the fall height

Recommendation: sand with drainage or paving stone with gully; for playing with "mud", sand is required.

Required space according to overall installation. Foundations according to overall installation, excavation depth 70 cm each

Attention: Exact measurements may vary; for all installation dimensions refer to current assembly instructions. Technical changes reserved.

Technical information

Equipment made of non-impregnated mountain larch

Core-free

Sawn-timbers core-free, thus decreasing occurrences of cracking and undesired changes in shape

Ground anchor

All parts used for anchoring to the ground are made of hot-dip galvanised steel or stainless steel

Order No. 5.10103 / 5.10113

Tongue and groove

Tongue and groove planks made of 4 cm solid wood, highly resilient, no trickling of dust / sand, protection against direct rain

Plywood

Plywood made of mountain larch, three-layer (3 cm) or five-layer (4 cm). High dimensional stability, waterproof, glued according to DIN EN 13353:2011

Sealed with microcellular rubber

Order No 5.10203 ff. / 5.10303 ff. / 5.10403 ff.

Tongue and groove

Tongue and groove planks made of 4 cm solid wood, highly resilient, no trickling of dust / sand, protection against direct rain

Sealed with microcellular rubber

For more detailed explanation of the quality characteristics see price list.

Order No 5.12053 ff. / 5.12503 / 5.12803 Floor made of planks 10 / 30 cm

Floor made of planks 107 30 cm

Dimensions (See sketches) (small deviations possible)

Weight

30 - 90 kg

Planning information

Equipment marked with a pointing arrow needs to be installed with a gradient of approx. 2% (= 2 cm on 1 m). This means that for planning not only the height of the equipment but also the gradient needs to be taken into consideration.

The lengths of the support posts must be checked for the planned installation heights. The required lengths of the support posts need to be calculated by the customer taking into consideration the installation depth (depending on the surface) and the intended height (above ground).

If several elements are installed in a line, this might make necessary a corresponding modelling of the ground.



Play value

Playing with mud, shaping and building with sand, earth and water is a fundamental human requirement, which even adults find difficult to suppress sometimes. With different types of water play equipment, children can gain insights into different functions and learn physical laws while playing. Troughs, water see-saws and mud tables ensure intense mud play which children often participate in together.



Order No. 5.15602 Triangular channel



Order No. 5.10603 Round mud table, Photo © Daniel Perales



Order No. 5.10603 Round mud table



Photo © Phil Wilkinson

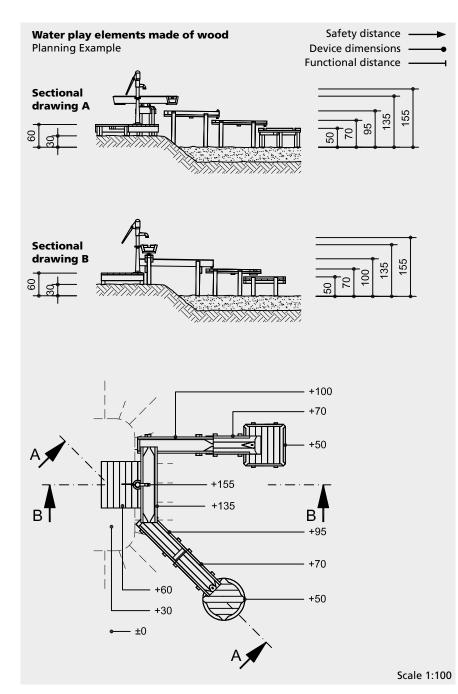


Water play elements made of wood









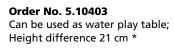
* The minimum height difference is the required distance between one element to the next. For see-saws the indicated measurements need to be kept to.

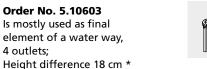
Order No. 5.10103 / 5.10113 Is usually allocated to pump, with bung for sealing; Height difference 50 cm * / 30 cm



Order No. 5.10203 Can be used as water play table; Height difference 17 cm *

Order No. 5.10303 Can be used as water play table and as distributor channel; Height difference 17 cm *





Order No. 5.10703 Is mostly used as final element of a water way, 4 outlets; Height difference 18 cm *

Order No. 5.12053 Basic element of this

m length;

Order No. 5.10603 Is mostly used as final

4 outlets;

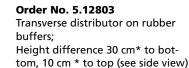


Height difference 25 to 28 cm * Order No. 5.12503 Two-way distributor with sturdy,

equipment group available up to 3

buffered mechanism; Height difference 65 cm* to bottom, 15 cm * to top (see side view)





Order No. 5.15602 Standard length 2.00 m, but can also be delivered shorter; Height difference 24 cm *



